SOT-23 SURFACE MOUNT LED LAMP

KM-23EC-F

HIGH EFFICIENCY RED

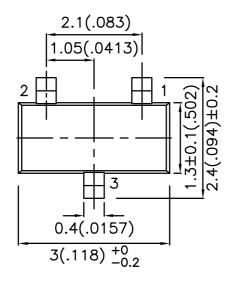
Features

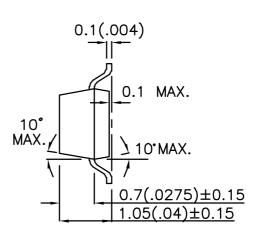
- •SOT-23 PACKAGE SURFACE MOUNT LED LAMP.
- •LOW POWER CONSUMPTION.
- •LONG LIFE SOLID STATE RELIABILITY.
- ●PACKAGE: 2000PCS / REEL.
- ●RoHS COMPLIANT.

Description

The High Efficiency Red source color devices are made with Gallium Arsenide Phosphide on Gallium Phosphide Orange Light Emitting Diode.

Package Dimensions





PAGE: 1 OF 4

- 1 ANODE
- 2 N.C.
- 3 CATHODE

Notes:

- 1. All dimensions are in millimeters (inches).
- 2. Tolerance is $\pm 0.25 (0.01")$ unless otherwise noted.
- 3. Lead spacing is measured where the leads emerge from the package.
- 4. Specifications are subject to change without notice.

SPEC NO: DSAB7547 REV NO: V.4 DATE: MAR/16/2005
APPROVED: J. Lu CHECKED: Allen Liu DRAWN: W.J.ZHU

Kingbright

Selection Guide

Part No.	Dice	Lens Type	lv (mcd) @ 20mA		Viewing Angle
			Min.	Тур.	2 θ 1/2
KM-23EC-F	HIGH EFFICIENCY RED (GaAsP/GaP)	WATER CLEAR	4	15	140°

Note

Electrical / Optical Characteristics at Ta=25°C

Symbol	Parameter	Device	Тур.	Max.	Units	Test Conditions
λpeak	Peak Wavelength	High Efficiency Red	627		nm	IF=20mA
λD	Dominant Wavelength	High Efficiency Red	625		nm	IF=20mA
Δλ1/2	Spectral Line Half-width	High Efficiency Red	45		nm	IF=20mA
С	Capacitance	High Efficiency Red	15		pF	VF=0V;f=1MHz
VF	Forward Voltage	High Efficiency Red	2.0	2.5	V	IF=20mA
IR	Reverse Current	High Efficiency Red		10	uA	VR = 5V

Absolute Maximum Ratings at Ta=25°C

Parameter	High Efficiency Red	Units
Power dissipation	105	mW
DC Forward Current	30	mA
Peak Forward Current [1]	160	mA
Reverse Voltage	5	V
Operating/Storage Temperature	-40°C To +85°C	

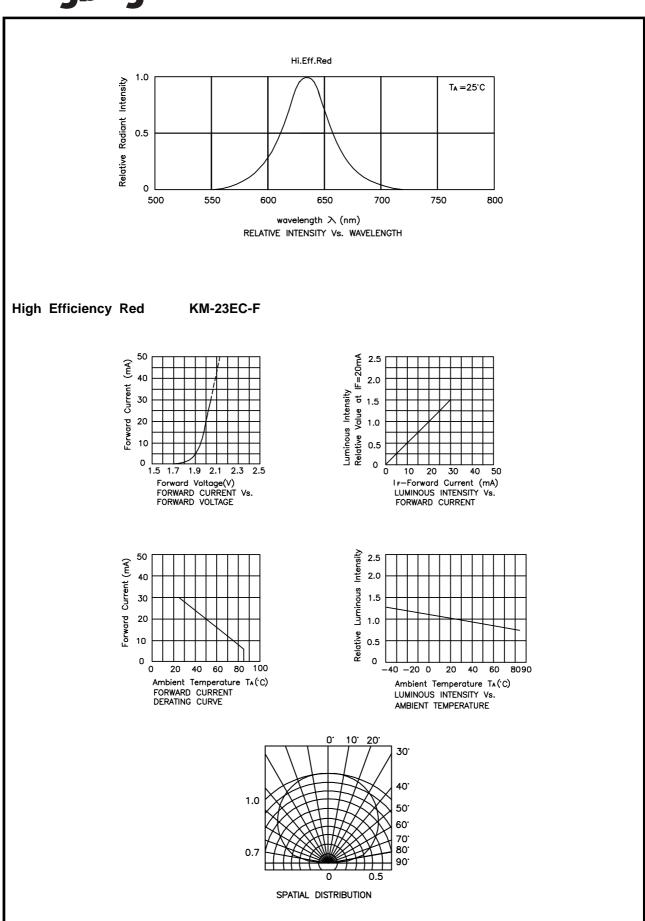
Note

SPEC NO: DSAB7547 REV NO: V.4 DATE: MAR/16/2005 PAGE: 2 OF 4
APPROVED: J. Lu CHECKED: Allen Liu DRAWN: W.J.ZHU

^{1.} θ 1/2 is the angle from optical centerline where the luminous intensity is 1/2 the optical centerline value.

^{1. 1/10} Duty Cycle, 0.1ms Pulse Width.

Kingbright

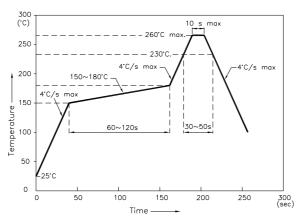


SPEC NO: DSAB7547 REV NO: V.4 DATE: MAR/16/2005 PAGE: 3 OF 4
APPROVED: J. Lu CHECKED: Allen Liu DRAWN: W.J.ZHU

Kingbright

KM-23EC-F

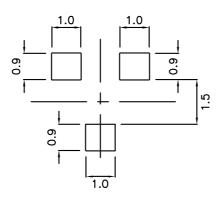
Reflow Soldering Profile For Lead-free SMT Process.



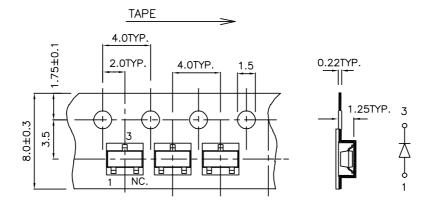
- NOTES: 1.We recommend the reflow temperature 245°C(+/-5°C).The maximum soldering temperature should be limited to 260°C.
 - 2.Don't cause stress to the epoxy resin while it is exposed to high temperature.
 - 3. Number of reflow process shall be 2 times or less.

Recommended Soldering Pattern

(Units: mm)



Tape Specifications (Units: mm)



Remarks:

If special sorting is required (e.g. binning based on forward voltage, luminous intensity, or wavelength), the typical accuracy of the sorting process is as follows:

- 1. Wavelength: +/-1nm
- 2. Luminous Intensity: +/-15%
- 3. Forward Voltage: +/-0.1V

Note: Accuracy may depend on the sorting parameters.

REV NO: V.4 SPEC NO: DSAB7547 **DATE: MAR/16/2005** PAGE: 4 OF 4 APPROVED: J. Lu CHECKED: Allen Liu DRAWN: W.J.ZHU